




70" Electric Fireplace

Beginning Manufacturing Date: Feb 2014 Ending Manufacturing Date: Active











IMPORTANT: THIS IS DATED INFORMATION. Parts must be ordered from a dealer or distributor. Provide model number and serial number when requesting service parts from your dealer or distributor.



Stocked at Depot

ITEM	DESCRIPTION	COMMENTS	PART NUMBER	•
1	Black Glass		GLA-WM70-BK	Υ
2	Remote		REMOTE-SF-ELEC	Υ
3	Fan Box		FAN-BOX-WM58	Υ
4	Power Cord		CORD-WM58	Υ
5	Hanging Bracket		BRACKET-WM70	Υ
	Rock Kit, Contains both White and Clear Rock		ROCKS-WM70/94	Υ
	Hardware Bag		HRDW-WM70/94	Υ
	Includes: Masonry Anchors, Screw (ST5 x 40), Bolt (M4 x 8), Bolt (M5 x 10), 3/16 Toggle anchor			
	Installation Manual		2040-903	